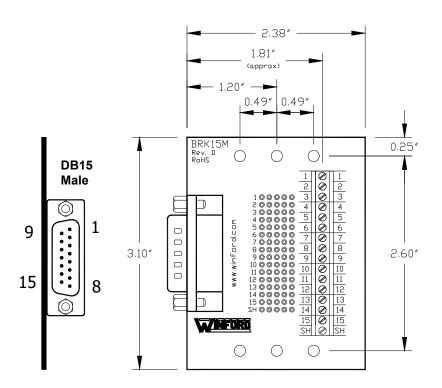
## WINFORD ENGINEERING, LLC

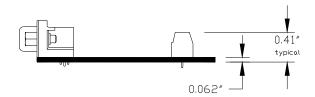
4561 Garfield Road • Auburn, MI 48611

Phone: 1-877-634-2673 FAX: 1-989-671-2941 www.winford.com

## **BRK15M Datasheet**

Product Revision: Rev D





- MOUNTING HOLE, 0.15" DIA
- ◎ SOLDER PAD W/ 0.05" DIA HOLE

# **BRK15M Rev D Specifications**

Ambient Temperature	-20°C to 85°C
Ambient Humidity	10% to 90% RH, non-condensing
Voltage	*Contact Winford Engineering
Continuous Current	*Contact Winford Engineering
Screw Terminal Size	Accepts 16 - 26 AWG wire

<sup>\*</sup>Contact Winford Engineering with this inquiry. Specifications such as current rating involve component specifications, ambient temperature, max appropriate temperature rise, and the number of simultaneously active conductors. Contact support@winford.com

## **Part Number Ordering Information**

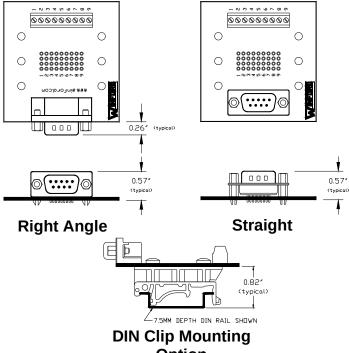


# 1. Connector Style

- Right Angle
- S Straight (Vertical)

# 2. Mounting Option

- FT Rubber Feet on bottom side of **PCB**
- **DIN Rail Mounting Clips** DIN



# **Option**

#### **BRK15M Stocked Part Numbers**

The following part numbers represent standard options and are stocked:

- BRK15M-R-FT
- BRK15M-R-DIN
- BRK15M-S-FT
- BRK15M-S-DIN

For parts other than BRK15M-\*, please see the other datasheets for a list of stocked part numbers.

#### Changes

Date	Description
07/05/2006	Rev B Changes:  • Added fifth column of solder pads in grid area
11/12/2008	Rev C Changes:  Removed silkscreen outline around DB15 connector  Removed silkscreen dot by "pin 1" of screw terminals  Changed hole diameter for screw terminal pins (no effect to end-user)
09/02/2010	Rev D Changes:  • Brought DB15 Shield connection out to new solder pads and screw terminal  • Shifted screw terminals away from edge of board by 0.13"  • Silkscreen number labels by screw terminal: larger print, added on back side, added dividing lines  • NOTE: Board size and mounting holes remain unchanged

#### **Notices**

- 1. Drawings and specifications are subject to change without notice.
- 2. Winford Engineering, LLC does not authorize any of its products for use in military, medical or other life-critical systems and/or devices. Life-critical devices/systems include devices or systems which, a) are intended for surgical implantation into the body, or b) support or sustain life and whose failure to perform can be reasonably expected to result in injury. Winford Engineering, LLC products are not designed with the components required, and are not subject to the testing required to ensure a level of reliability suitable for the treatment and diagnosis of people. Winford Engineering, LLC shall not be held responsible or liable for damages or injury that occur as a result of the use of this product.