### **Emergency Evacuation Smart System**

Presented by:

Golda Andrews Trace Hawkins Stevens Mathai Arthur Sanchez

#### Team 8

Department of Engineering Technology College of Technology University of Houston

> Dr. F. Attarzadeh November 30, 2004

## Table of Contents

- Introduction
- Objective
- Vision
- Design
- Cost Analysis
- Project Schedule
- References

# EMERGENCY!



### What would you do?



### Emergency Evacuation Smart System Introduction

### BACKGROUND:

1)How it all started.

2)The Design.

# Reasons for the EESS

### The Emergency Evacuation Smart System is designed for:

- Big Businesses
- Power Losses
- Poor Eyesight

### Emergency Evacuation Smart System Objective

The objective of this project is to obtain a proper functioning system that will identify, analyze, and conduct a safe evacuation path for all personnel.

# The EESS Vision

The proper execution of this system with cooperating personnel will save lives.

Proper training and monthly fire drills will train the employees and personnel to exit the building.

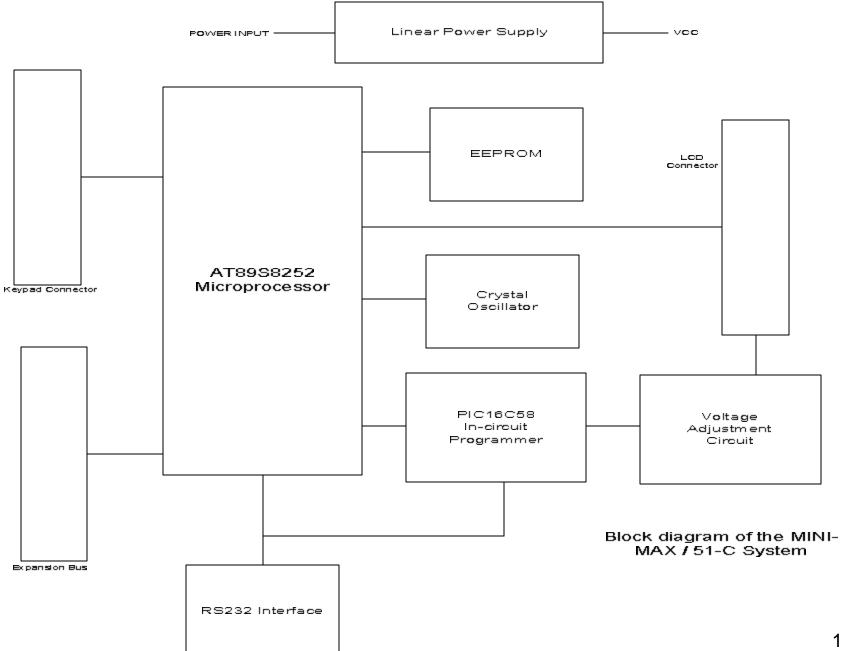
## The EESS Vision cont.

The system will identify smoke, fire, and dangerous gases if requested.

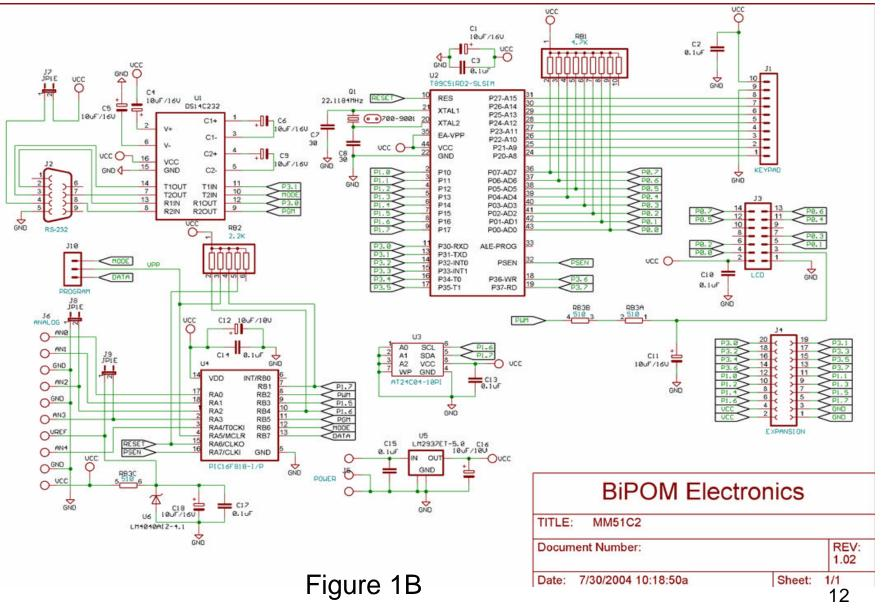
Interfaced system will acknowledge the risk factors and allow for safe guidance in the quickest possible manner.

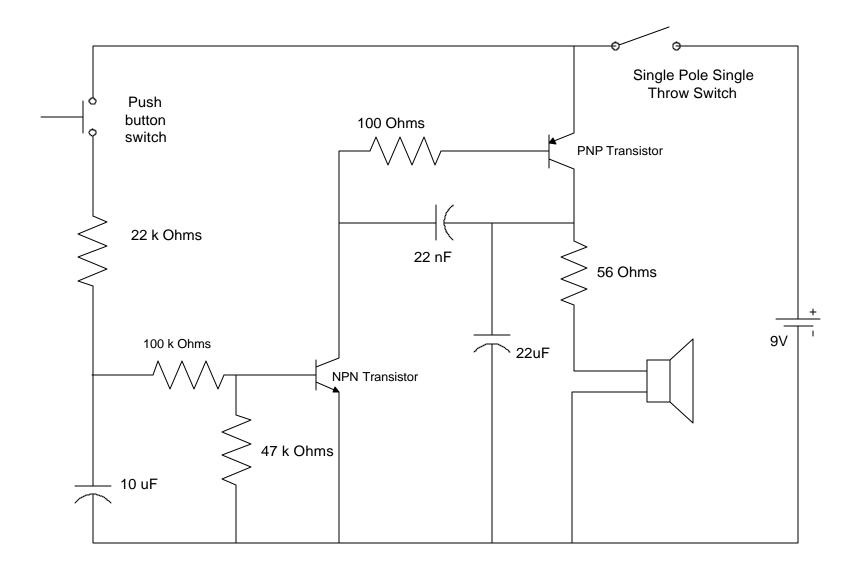
# **EESS** Description

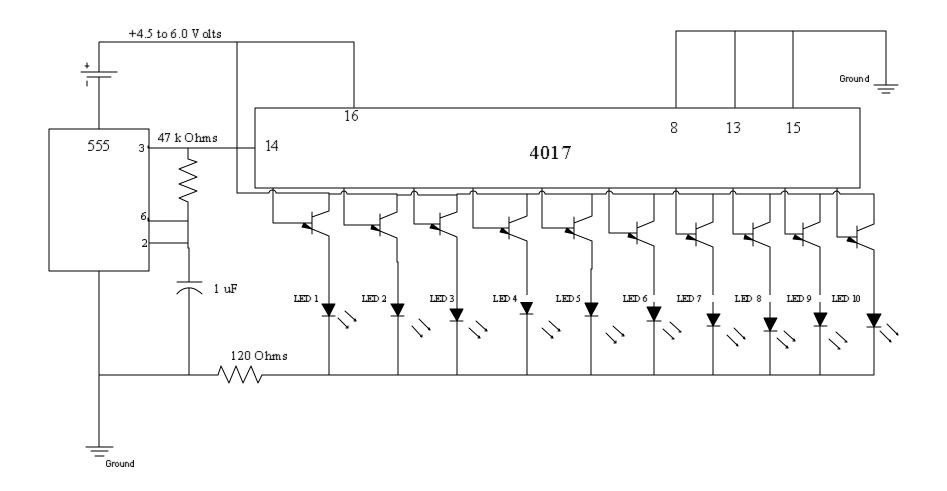
- Activation of EESS will be initiated by panic button or the hazard sensors.
- LEDs, Exit signs, and Voice Guidance Alerts will all be initiated upon recognition of hazard locations.
- System will receive data and allow for calculation of best possible exit
- Personnel will exit with instructions



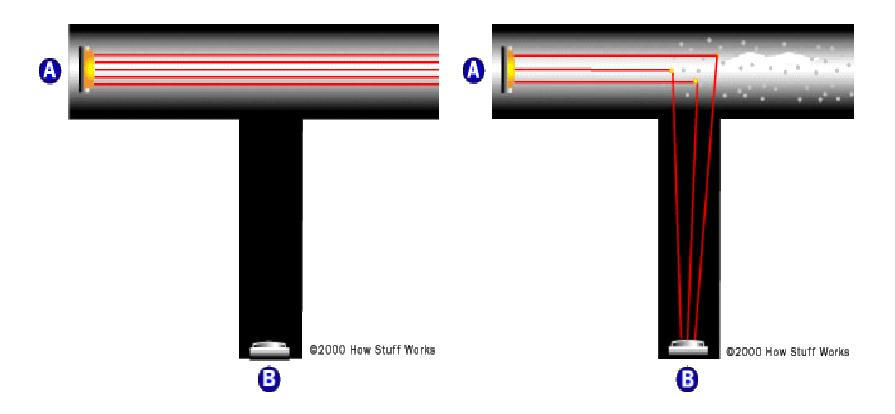
#### 8051 Microcontroller



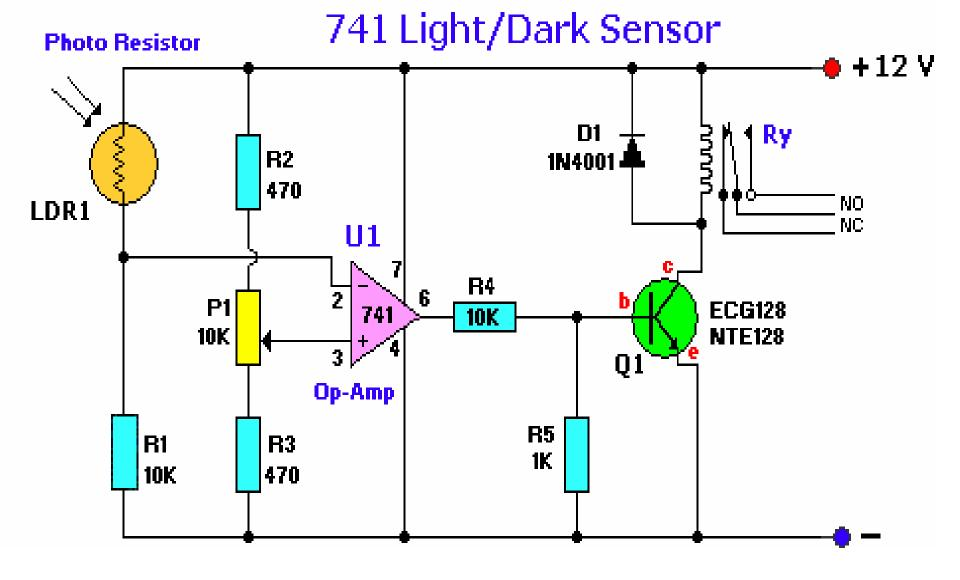




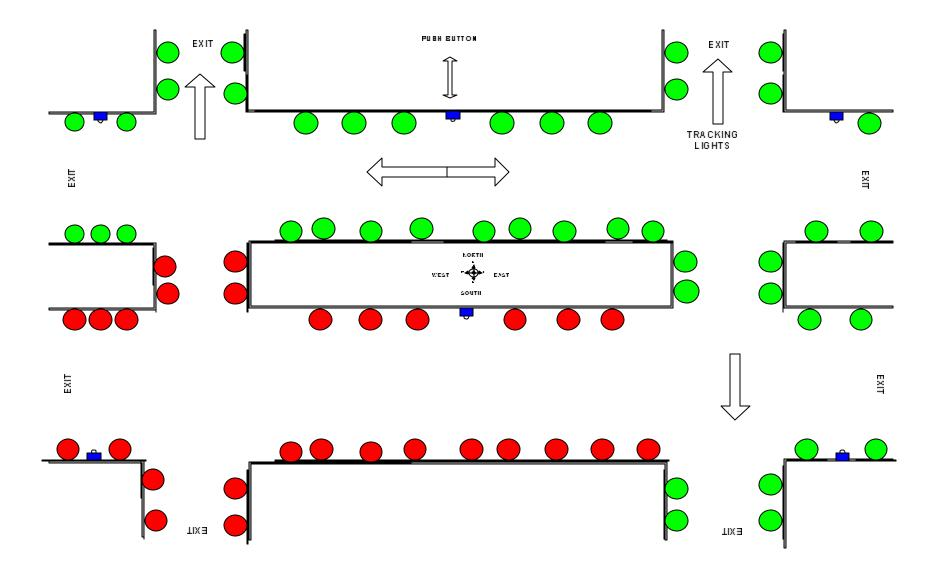
#### Multi channel LED - Sequencer Figure 3



Photoelectric Architecture - Figure 4A



Photoelectric Circuit - Figure 4B



EESS Sample Platform - Figure 5

### Cost Analysis

### Multi-channel LED Sequencer

Product	Quantity	Cost	<b>Total Cost</b>
LEDs	10	\$ 1.00	\$ 10.00
4017 IC	1	\$ 2.00	\$ 2.00
1uF Capacitor	1	\$ 0.20	\$ 0.20
555 Timer IC	1	\$ 0.20	\$ 0.20
47kO Resistor	1	\$ 0.07	\$ 0.07
1200 Resistor	1	\$ 0.07	\$ 0.07
Smoke Detector	1	\$ 20.88	\$ 20.88
Microcontroller	1	\$ 69.95	\$ 69.95

Cost Analysis cont. Siren						
Product	Quantity	Cost	<b>Total Cost</b>			
Single Pole Single Throw Switch	1	\$ 0.50	\$ 0.50			
Buzzer	1	\$ 2.95	\$ 2.95			
NPN Transistor (2N3702)	1	\$ 0.26	\$ 0.26			
PNP Transistor (BC108B)	1	\$ 0.26	\$ 0.26			
2uFCapacitor	1	\$ 0.20	\$ 0.20			
22nF Capacitor	1	\$ 0.20	\$ 0.20			
10uF Capacitor	1	\$ 0.20	\$ 0.20			
100kO Resistor	1	\$ 0.07	\$ 0.07			
47kO Resistor	1	\$ 0.07	\$ 0.07			
22kO Resistor	1	\$ 0.07	\$ 0.07			
1000 Resistor	1	\$ 0.07	\$ 0.07			
560 Resistor	1	\$ 0.07	\$ 0.07			

### Cost Analysis cont. Misc. Parts

Products	Quantity	Cost	Total Cost
4x 8 Plywood	1	\$ 11.95	\$ 11.95
White Spray Paint	2	\$ 0.96	\$ 1.92
Nutmeg Spray Paint	2	\$ 3.17	\$ 6.34
Screws	1 box	\$ 3.72	\$ 3.72

# Cost Analysis

	Dala	¢/br	Liro worked	Tatal
Names	Role	\$/hr.	Hrs. worked	Total
Golda	Research	\$15.00	229	\$3,435.00
Andrews	Design			
	Asst. Team			
	Leader			
Trace Hawkins	Team	\$15.00	219	\$3,285.00
	Leader			
Stevens	Materials	\$15.00	225	\$3,375.00
Mathai	Design			
	Cost			
Arthur	Research	\$15.00	223	\$3,345.00
Sanchez	Design			
	Materials			

## Cost Analysis

Total Cost of Materials:

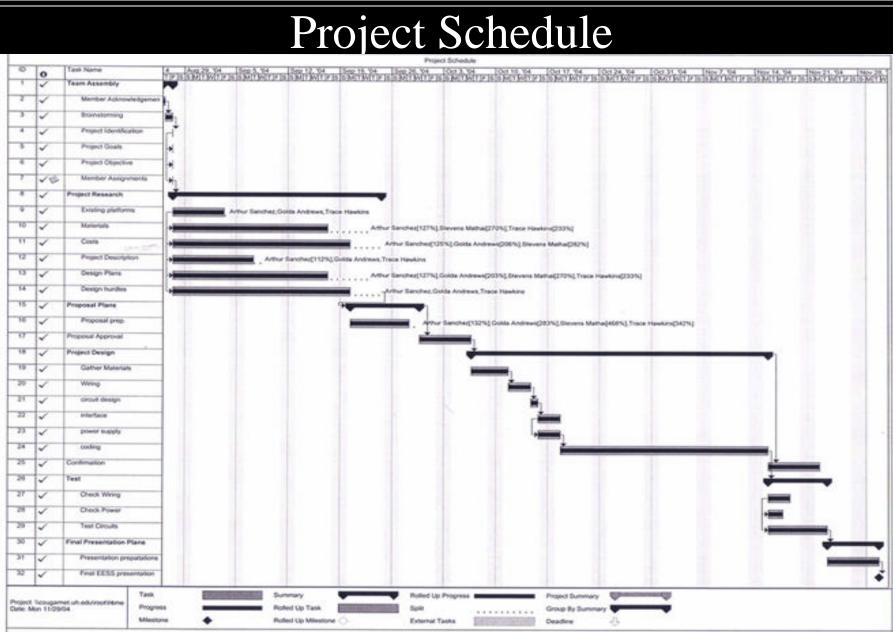
\$132.15

Total Cost of Labor:

\$13,440.00

**Total Cost of Project:** 

\$13,572.15



### References

 Amend, Diane K. "Smoke Detector Photoelectric." GreaterAlarm.Com. 2004. Sarasota, FL. November 26, 2004. <a href="http://www.greateralarm.com/">http://www.greateralarm.com/</a>

#### Reds Circuits, Inc. "Powerful Siren." <u>Red Circuits.Com.</u> 2004. Unknown Location. November 27, 2004.

<<u>http://www.redcircuits.com/</u>>

 Collinson, Andy. "Electronic Siren." <u>CXI Schematics.</u> 2004. Unknown Location. November 24, 2004.
<a href="http://www.zen22142.zen.co.uk/schematics.htm">http://www.zen22142.zen.co.uk/schematics.htm</a>
Convex Company. "How Smoke Detectors Work." <u>How Stuff Works, Inc.</u> 2004. Atlanta, GA. November 23, 2004.
<a href="http://www.howstuffworks.com/">http://www.howstuffworks.com/</a>
Guile, Peter. "Electro-Mechanical Horns." <u>Federal Signal Corporation.</u>

2004. University Park, IL. November 1, 2004. <a href="http://www.federalsignal-indust.com/">http://www.federalsignal-indust.com/</a>

# Reference cont.

- Penton Media, Inc. "LED Circuits." <u>Discover Circuits.Com.</u> 2004. Atlanta, GA. November 26, 2004. <a href="http://www.discovercircuits.com/list.htm">http://www.discovercircuits.com/list.htm</a>>
- Reds Circuits, Inc. "Powerful Siren." <u>Red Circuits.Com.</u> 2004. Unknown Location. November 27, 2004. <a href="http://www.redcircuits.com/">http://www.redcircuits.com/</a>>
- Reni, Daniele. "Low-Voltage LED Light Strips." <u>ENOCH Corporation.</u> 2004. Provo, Utah. November 22, 2004.

<<u>http://www.enochcorp.com/index.html</u>>

 Schmidt, Jutta. "Spinoff: Commercialized NASA Technology Online." <u>NASA's Publication</u>. 2004. November 15, 2004.

<<u>http://www.sti.nasa.gov/tto/index.html</u>>

Sullivan, Maureen. "Product Catalog: Exit Signs." <u>Big Beam Emergency</u> <u>Systems, Inc.</u> 2004. Crystal Lake, IL. November 27, 2004. <<u>http://www.bigbeam.com/index.html</u>>

# END OF PRESENTATION

### Brought to you by: Golda Andrews, Trace Hawkins, Stevens Mathai, and Arthur Sanchez